

University of Alabama Huntsville Foundation

Financial Report September 30, 2012

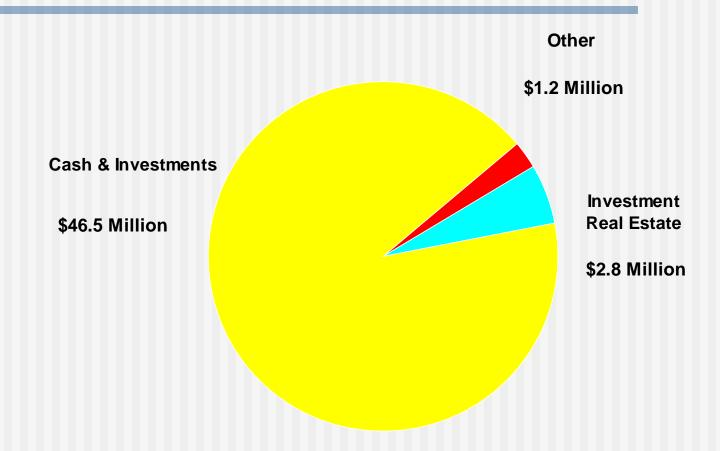


Balance Sheet Summary September 30, 2012

	Book Value	
	09/30/12	09/30/11
Total Assets	\$50,564,997	\$46,654,967
Total Liabilities	<u>\$ (201,610)</u>	\$ (168,452)
Net Assets	\$50,363,387	\$46,486,515



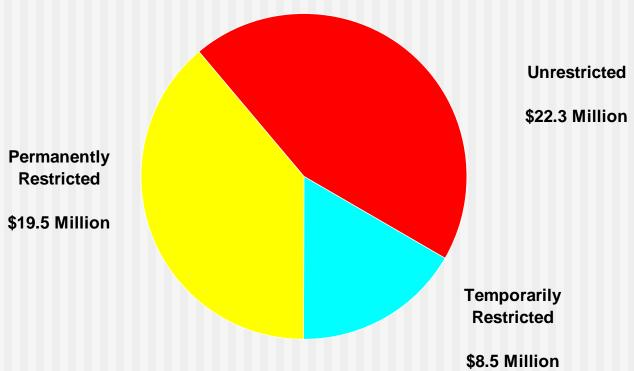
Market Value of Assets September 30, 2012





Summary of Net Assets (Fund Balance) September 30, 2012

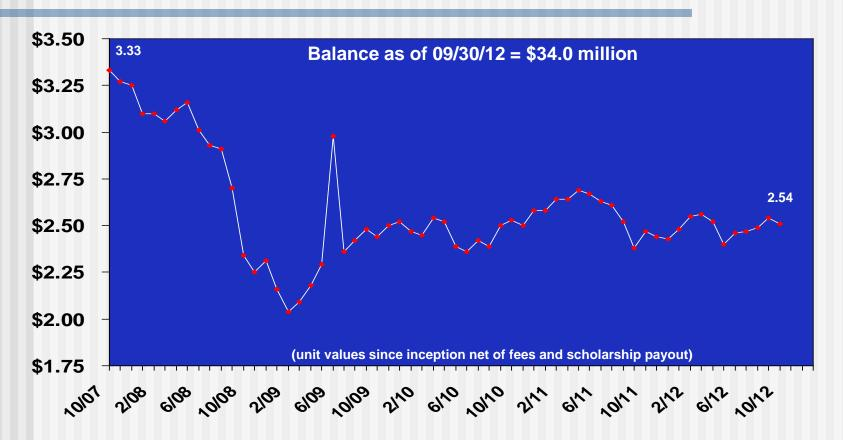
TOTAL NET ASSETS = \$50.3 MILLION



TOTAL NET ASSETS = \$50.5 Million Assets less \$.2 Million Liabilities



UA System Pooled Endowment Fund Unit Values



Transferred \$14,697,924 to UAPEF in FY08, \$291,802 in FY09, \$420,525 in FY10, \$1,742,227 in FY11 and \$518,289 in FY12.

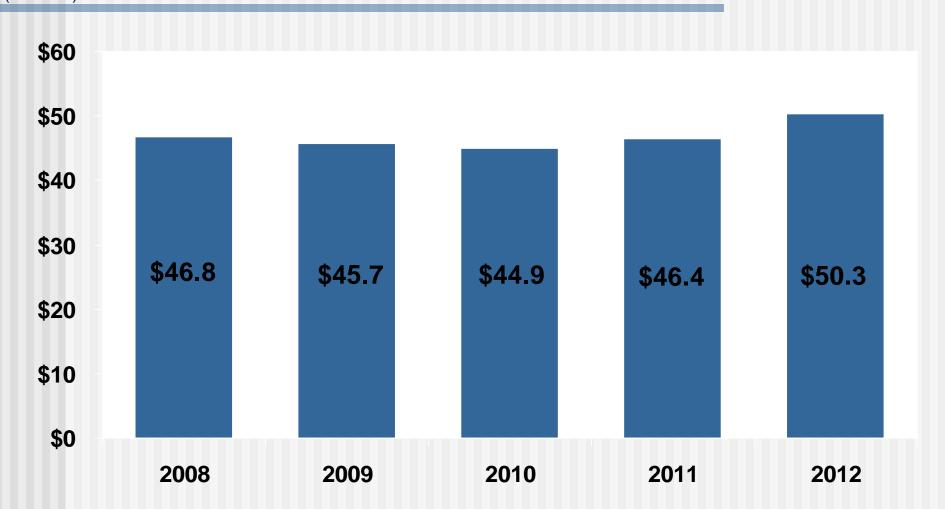


Summary of Financial Transactions September 30, 2012 Compared to FY11 totals

Total Revenues	09/30/12 \$ 7,230,724	<u>09/30/11</u> \$ 6,011,907
Total Expenses	<u>\$(3,353,852)</u>	<u>\$(4,510,336)</u>
Increase in Net Assets	\$ 3,876,872	\$ 1,501,571

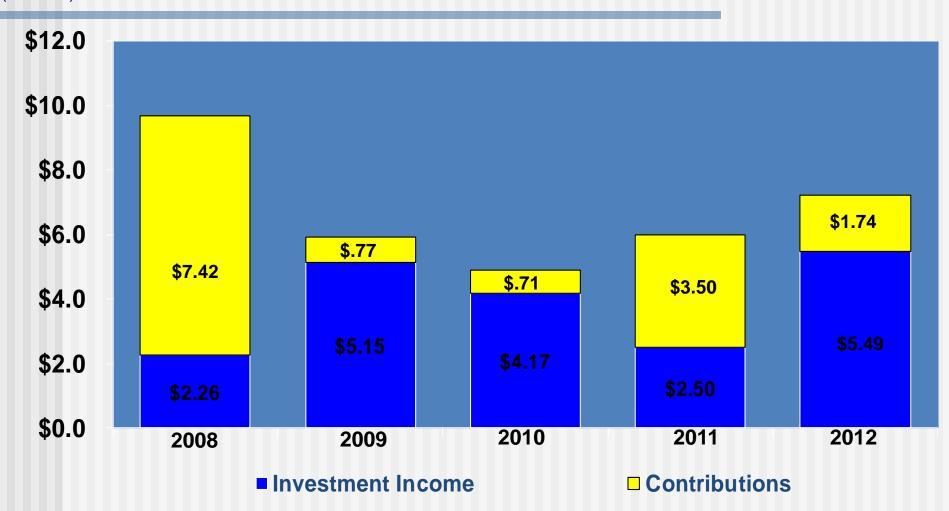


Total Net Assets (Fund Balance)





Revenues





Expenses





Net Results

